

# FEBRUARY 2021

Financial data as of 12/31/2020; other data as of 2/09/2021 unless otherwise noted.

## FORWARD-LOOKING STATEMENTS $\sum \sum \sum$

This presentation contains forward-looking statements within the meaning of securities laws. All statements other than statements of historical facts included in this presentation, including without limitation, statements regarding our future financial position, business strategy, budgets, projected costs and plans and objectives of management for future operations, are forwardlooking statements. In addition, forward-looking statements generally can be identified by the use of forward-looking terminology such as "may," "will," "expect," "intend," "estimate," "anticipate," "believe," "predict," "project," "target," "continue," or the negative thereof or similar terminology. Forward-looking statements are based upon current plans, estimates, and expectations that are subject to risks, uncertainties, and assumptions. Although we believe that the expectations reflected in such forward-looking statements are reasonable, we can give no assurance that such expectations will prove to be correct. Actual results may vary materially from those indicated or anticipated by such forward-looking statements. The inclusion of such statements should not be regarded as a representation that such plans, estimates, or expectations will be achieved. These forward-looking statements include, among others, such things as: estimates of revenues, market share, income, earnings per share, cost savings, returning cash to stockholders through dividends or share repurchases, or capital structure; our business strategy and underlying assumptions; the amount and nature of our future capital expenditures and how we expect to fund our capital expenditures, and the number of rigs we plan to construct or acquire; the volatility of future oil and natural gas prices; the effects of actions by, or disputes among or between, members of the Organization of Petroleum Exporting Countries and other oil producing nations with respect to production levels or other matters related to the price of oil and natural gas; changes in future levels of drilling activity and capital expenditures by our customers, whether as a result of global capital markets and liquidity, changes in prices of oil and natural gas or otherwise, which may cause us to idle or stack additional rigs, or increase our capital expenditures and the construction or acquisition of rigs; the effect, impact, potential duration or other implications of the ongoing outbreak of a novel strain of coronavirus and the oil price collapse in 2020, and any expectations we may have with respect thereto; changes in worldwide rig supply and demand, competition, or technology; possible cancellation, suspension, renegotiation or termination (with or without cause) of our contracts as a result of general or industry-specific economic conditions, mechanical difficulties, performance or other reasons; expansion and growth of our business and operations; our belief that the final outcome of our legal proceedings will not materially affect our financial results; impact of federal and state legislative and regulatory actions, including as a result of U.S. presidential election, affecting our costs and increasing operation restrictions or delay and other adverse impacts on our business; environmental or other liabilities, risks, damages or losses, whether related to storms or hurricanes (including wreckage or debris removal), collisions, grounding, blowouts, fires, explosions, other accidents, terrorism or otherwise, for which insurance coverage and contractual indemnities may be insufficient, unenforceable or otherwise unavailable; our financial condition and liquidity; tax matters, including our effective tax rates, tax positions, results of audits, changes in tax laws, treaties and regulations, tax assessments and liabilities for taxes; and potential longlived asset impairments. Important factors that could cause actual results to differ materially from our expectations or results discussed in the forward-looking statements are disclosed in our 2020 Annual Report on Form 10-K under Item 1A— "Risk Factors," as well as in Item 7— "Management's Discussion and Analysis of Financial Condition and Results of Operations" and additional factors we may described from time to time in other filings with the Securities and Exchange Commission. You may get such filings for free at our website at https://www.helmerichpayne.com/. All subsequent written and oral forward-looking statements attributable to us, or persons acting on our behalf, are expressly qualified in their entirety by such cautionary statements. Because of the underlying risks and uncertainties, we caution you against placing undue reliance on these forward-looking statements. We assume no duty to update or revise these forward-looking statements based on changes in internal estimates, expectations or otherwise, except as required by law.

#### Market & Industry Data

The data included in this presentation regarding the oil field services industry, including trends in the market and the company's position and the position of its competitors within this industry, are based on the company's estimates, which have been derived from management's knowledge and experience in the industry, and information obtained from customers, trade and business organizations, internal research, publicly-available information, industry publications and surveys and other contacts in the industry. The company has also cited information compiled by industry publications, governmental agencies and publicly-available sources. Although the company believes these third-party sources to be reliable, it has not independently verified the data obtained from these sources and it cannot assure you of the accuracy or completeness of the data. Estimates of market size and relative positions in a market are difficult to develop and inherently uncertain and the company cannot assure you that it is accurate. Accordingly, you should not place undue weight on the industry and market share data presented in this presentation.

We use our Investor Relations website at https://www.helmerichpayne.com/ as a channel of distribution for material company information. Such information is routinely posted and accessible at such site.

# HAP TODAY FOUNDED IN 1920

Based in Tulsa, OK with operations in all major U.S. onshore basins as well as in South America and the Middle East. **H&P** is the industry's most trusted drilling partner. Committed to operational excellence and conservative financial discipline, **H&P** is the recognized industry leader in drilling solutions as well as technological innovation.

H&P operates in 3 segments (% of Revenue)
North America Solutions ~80% market leader
International Solutions ~7% opportunistic growth
Offshore Gulf of Mexico ~12% cash flow generator


Our unique integrated business model (designing, building/upgrading, operating fleet and technology implementation) provides the best value solution for customers.

Strategic software acquisitions and internal R&D efforts provide unmatched technological prowess focused on wellbore quality and accuracy.

Debt-to-cap ~13%; No net debt -to-cap, as cash exceeds debt level; Dividend yield ~4%

## WHY H&P IN CURRENT MARKET CONDITIONS?






- Industry leader in U.S. land drilling with a dominant position
- Leading evolution of commercial model in order to receive fair compensation for value delivered
- At the forefront of drilling automation creating compelling value opportunities for customers
- Strong balance sheet and ability to return cash to shareholders
  - $_{\circ}$  Debt-to-cap is ~13% with no maturities until 2025
  - Investment grade credit rating rare in the oil service industry
  - ~ \$1.3 billion in liquidity ~\$524 million of cash and short-term investments on hand at December 31, 2020; no amounts drawn on \$750 million credit facility
  - $_{\circ}~$  Annual dividend of \$1/share; current yield of ~4%
  - Customer centric drilling solutions provider combining the operational excellence of our FlexRig® fleet and the leading software solutions

## **H&P'S WINNING STRATEGY**





#### **GLOBAL DRILLING SOLUTIONS PROVIDER**

- > Execute as the dominant U.S. land drilling solutions provider
- Continue to lead industry in digital technology and innovation bringing value to customers
- > Grow international business opportunistically
- Maintain and build upon a solid financial foundation
- Adapt to changing market conditions and make wise investments through the cycles



H&P has a long track record of providing value to customers, the contract model terms must evolve to ensure a reasonable rate of return

Current day-rate model does not always adequately compensate for value being derived in well cost savings and productivity gains

Under current industry norms, incorporating more services and solutions into a rig dayrate model is a losing proposition in the longterm for land drillers

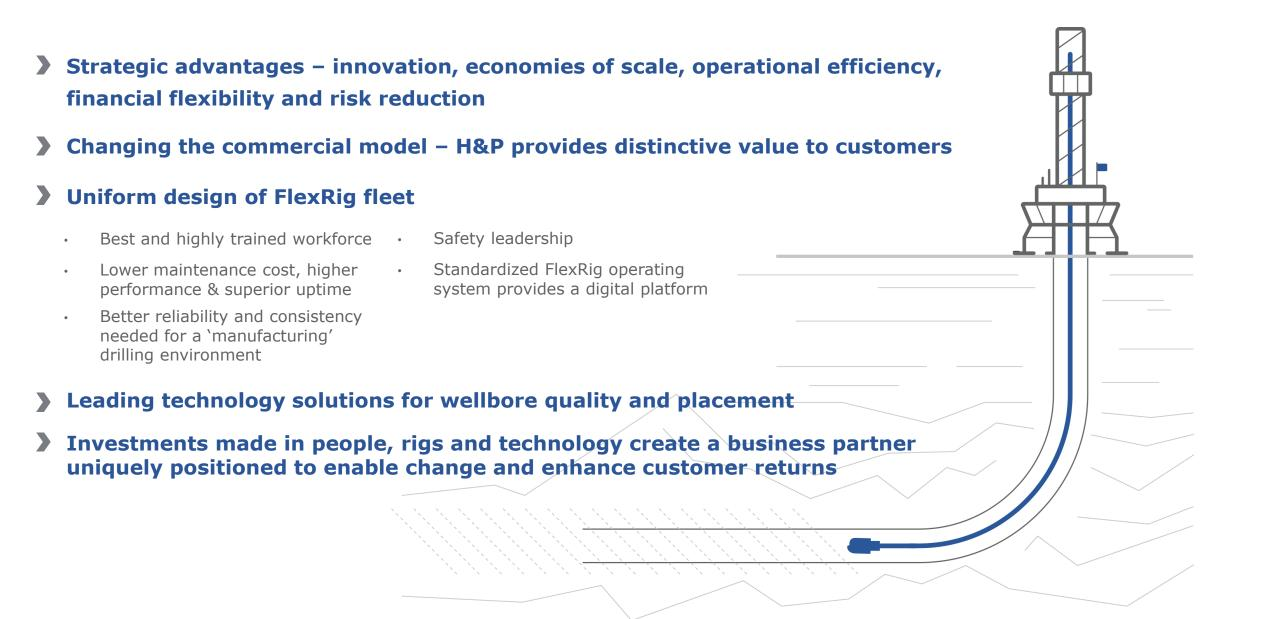
New pricing model partnerships being pursued by H&P – performance-based contracts, KPIs, revenue per foot, etc.



## **H&P SELLING RESULTS** – NOT JUST A RIG OR TECHNOLOGY

## **DIFFERENTIATED FROM LAND DRILLING PEERS**

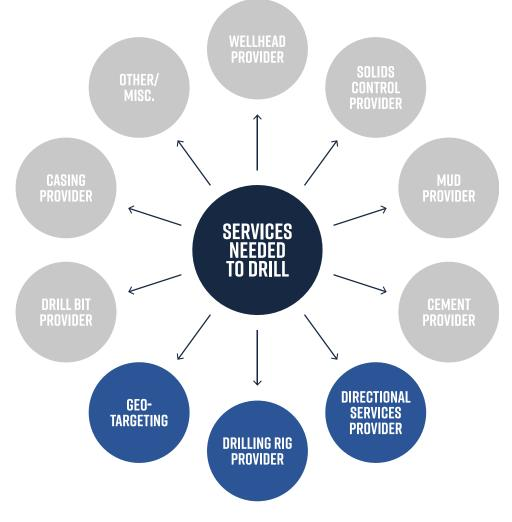




# H&P'S OFFERINGS CREATE COMPELLING VALUE OPPORTUNITIES FOR E&PS

## H&P'S DRILLING SOLUTIONS focusing on highest variability and greatest value





## H&P has focused on the 3 areas that provide the most value in drilling a well, but have the greatest variability

- Drilling Rig Provider FlexRig fleet, market leader
- Directional Service Provider H&P's digital technology with automation of decision making and execution; replaces need for human directional drillers
- Geosteering currently alpha testing

#### **E&P validation of H&P's approach**

- One large independent is working on similar technologies, to be used only on its wells; H&P's can be used on anyone's
- Another large independent Utilizing H&P technologies considered a standard in drilling wells
- Customer acceptance of H&P's digital technologies increasing



## **ADDRESSING INDUSTRY CHALLENGES THROUGH AUTOMATION**

Oil and gas industry is still heavily dependent on human decision making to design, execute, and optimize oil and gas extraction.

## **INDUSTRY CHALLENGE**

Human Decisions and Execution = Art

Large Variability in Outcomes

Well Economics Not Optimized

### **H&P AUTOMATION SOLUTION**

Converts Art to Science

Reduces Variability, Results More Consistent, Produces Repeatable Outcomes

> Well Economics Optimized to Customer Preferences



### OUR CUSTOMERS WANT TO GENERATE HIGHER RETURNS ON THEIR CAPEX SPEND, H&P'S DRILLING SOLUTIONS CAN ASSIST BY:

- Improving wellbore quality and placement increases customers revenue potential
- 2 Lowering cost decreases cost of ownership over the life of the well
- Providing consistency at reduced risk enables better planning and avoidance of costly outliers

## **VALUE PROPOSITION**





- Optimize drilling economics to customer specifications
- Drill a less tortuous well
- Increase confidence that wells are appropriately spaced



- Drill an efficient well, reducing non-productive time
- Increase downhole tool life
- Lower well service cost over the life of the well



- Provide reliability, repeatable results
- Enables de-manning of 3<sup>rd</sup>-party personnel
- Reduces risk of well collision or interference and the risk of directional driller having a "bad day"



## **EARLY ADOPTERS & INNOVATORS OF WELLBORE MANUFACTURING**

#### Focus

- Cost of well viewed over well life-cycle
- Digital technologies used to improve wellbore quality, placement, and consistency
- Greater well efficiencies and valued gained; costs viewed as critical investments

#### Results

- Overall returns and well economics can be improved
- Well productivity over the life-cycle can be improved
- Reduced production costs and field maintenance over well life-cycle
- Predictable, consistent outcomes and costs at reduced financial risk



Throughout history, the introduction of automation into the manufacturing process has increased consistency, reliability, and quality and decreased risks and costs, driving higher returns and profitability. The automobile industry, the agriculture industry, the electronics industry and many more have benefitted from introduction and utilization of automation in their manufacturing processes...It is time for the energy industry to do the same...H&P and customer partnerships are leading the way.

## H&P GLOBAL RIG FLEET

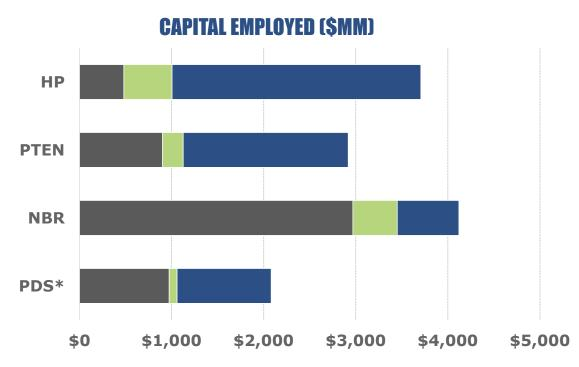


	Rigs Available	Rigs Contracted <sup>(1)</sup>	% Contracted
U.S. Land	262	103	39%
Super-Spec FlexRigs	234	101	43%
Upgradeable AC FlexRigs	8	0	0%
Other AC-Style FlexRigs	20	2	10%
International Land	32	4	13%
Argentina	20	1	5%
Bahrain	3	3	100%
U.A.E.	2	0	0%
Colombia	7	0	0%
Offshore	7	4	57%
Total Fleet	301	111	37%



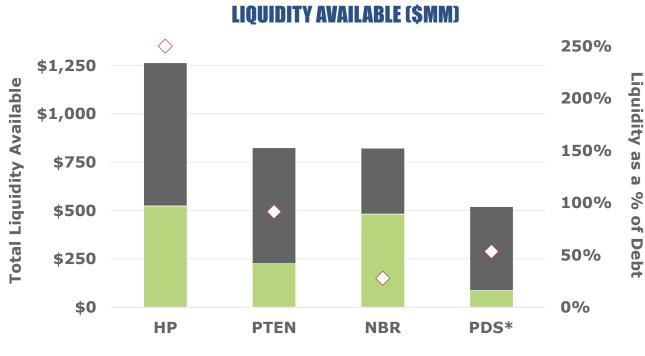
## **CONSERVATIVE CAPITAL STRUCTURE**





Total Debt Cash & ST Investments Remaining SH Equity

- H&P's capital structure results from strong financial discipline
- Vast majority of H&P's enterprise value is comprised of its equity valuation



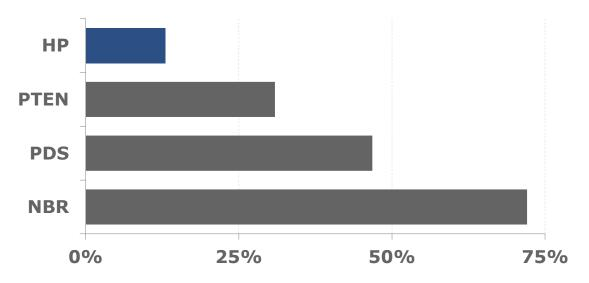
- H&P retains financial flexibility even in severe market conditions
- The only driller where available liquidity surpasses debt levels

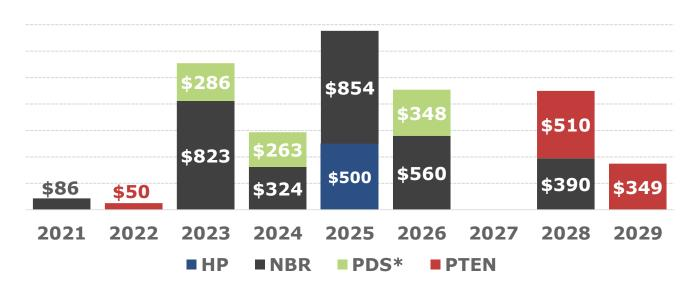
## **CONSERVATIVE CAPITAL STRUCTURE**



## TOTAL-DEBT-TO-TOTAL-CAPITALIZATION RATIO

#### DEBT MATURITY SCHEDULE (IN MILLIONS)





- Solid balance sheet stewardship with lowest debt load among peers
- Investment grade rating of BBB+/Baa1<sup>(2)</sup>

- Peer companies have maturity walls that will require strategic priority
- H&P's balance sheet provides optionality

## ESG – SOCIAL RESPONSIBILITY





#### ENVIRONMENT

#### **Drilling Solutions**

- Walking/skidding rigs for multi-well programs minimizes the impact to the environment
- Converting H&P rigs to Bi-Fuel Systems allows for partial substitution of natural gas as a fuel source
- The H&P FlexRig fleet utilizes energy efficient AC/VFD power and control systems, which also reduce noise pollution

#### Technologies

 Our technological expertise enables customers to produce more energy per acre



SOCIAL

#### Safety

 Health and safety are fundamental principles and company-wide commitments at H&P. Our commitments go way beyond inspirational statements and ongoing employee training. Health and safety are embedded into rig designs and operations.

#### Diversity

 We know diversity and inclusion benefits our customers and makes H&P stronger.
 We strive to provide superior performance by creating an environment where employees feel welcome, included and have opportunities to grow.

#### Community

 H&P and our people support non-profit organizations to make a difference in the communities where we live and work



#### GOVERNANCE

#### **Governance Structure**

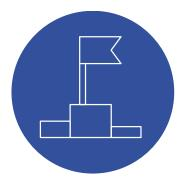
- Does not maintain a classified Board of Directors
- Corporate Governance Guidelines provide that in the event the Chairman is not an independent director then the directors will annually elect an independent director to serve as lead director
- Permits shareholder proxy access for director nomination

#### **Risk Management**

- H&P's Board and its committees seek to monitor various types of risk facing the Company.
- Our Board consists of individuals with diverse perspectives and experiences intended to promote comprehensive consideration of issues facing the company.

## **H&P INVESTMENT THESIS**





#### **INDUSTRY LEADER AS A DRILLING SOLUTIONS PROVIDER**

- Largest, Uniform and Most Capable Fleet
- Consistent Operational Excellence (Safety, Customer Satisfaction, Reliability)
- Technology and Innovation Leader
- Financial Position and Strength
- Differentiated Business Partner



#### **FINANCIAL DISCIPLINE & UNIQUE PROFILE**

- Invest Capital Wisely
- Maintain Flexible Balance Sheet
- Return Cash to Shareholders; Above Average Yield
- Investment Grade Rating (Baa1/BBB+\*; only drilling company)



# HELMERICH & PAYNE, INC.

#### THANK YOU FOR YOUR INTEREST IN H&P

For more information please visit our website at www.helmerichpayne.com

Contact: Dave Wilson, CFA, CPA VP of Investor Relations 918-588-5190, investor.relations@hpinc.com

NYSE : HP